


## STARTING AN ART BUSINESS: THE FIRST 3 STEPS


# THREE SIMPLE STEPS TO HELP YOU TAKE ACTION WITHOUT OVERWHELM.

LET'S GET STARTED!





#### STEP 1. DEFINE YOUR ARTISTIC IDENTITY & AUDIENCE




# Before you start selling, you need clarity on what you create and who it's for?

- What's your artistic style? (e.g., abstract, realism, digital art, patterns, home décor)
- Who is your ideal customer? (Are they homeowners, collectors, gift buyers, interior designers?)
- What problem does your art solve? (Does it bring joy, inspire, decorate, or make a statement?)
- What makes your art unique? (Your personal story, techniques, subject matter, or materials?)
- Write down a simple sentence about your art and who it's for. Example:

"I create modern abstract paintings that bring warmth and happiness to minimalist homes."



#### STEP 2: BUILD A SIMPLE ONLINE PRESENCE



You don't need a perfect website or expensive tools—just a way for people to find you and your work.

Choose one platform to start with: (Instagram, Etsy, a website, or even just a PDF portfolio)

Create an Instagram or TikTok dedicated to your art (share progress, time-lapses, and your story)

Set up an email list (use MailerLite, ConvertKit, or Mailchimp for free to collect subscribers)

Write a short bio & update your profile picture (make it clear what you do)

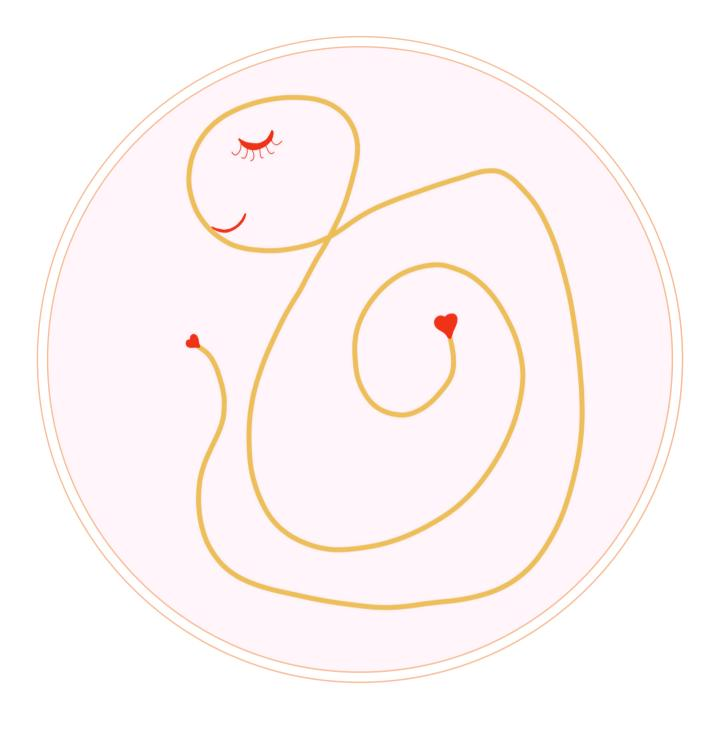
Start sharing your work! (Don't wait for perfection—just get your art out there)

Create or update your Instagram bio to clearly reflect your art business. Example:

"Artist Selling vibrant nature-inspired prints \* Shop link below "



#### STEP 3: MAKE YOUR FIRST OFFER & START SELLING





Decide on 1-3 products or services to start with (prints, originals, commissions, digital art)

Pick a simple way to sell:

- Instagram DMs (you can manually take PayPal payments)
- A Google Form or simple website
- Set a fair price (but don't undervalue yourself!)
- Create a simple post or listing (great images + short description)
- Tell people about it! (Don't be afraid to promote yourself)





### KEEP MOVING FORWARD

STARTING YOUR ART BUSINESS DOESN'T HAVE TO BE COMPLICATED. TAKE SMALL, CONSISTENT STEPS, AND I PROMISE YOU'LL BUILD MOMENTUM.

THE MOST IMPORTANT THING? JUST START.

REMEMBER YOU ARE NOT ALONE IN THIS

I'VE GOT YOUR BACK







MORE FREE RESOURCES TO COME



## CONTACT ME

lisa@thehappyartist.com

WWW.THEHAPPYARTIST.COM

